# TATE 🔀 LYLE

## Beta-Glucan: Health Benefits and Product Applications



Innovating to Meet Nutrition, Health, and Wellness Needs Every Day

### **PromOat® Beta Glucan**

To learn more about Tate & Lyle ingredients and innovation, please visit www.foodnutritionknowledge.info, www.tateandlyle.com, and www.promoat.com.



information.

### PromOat Beta Glucan

- Research indicates that diets higher in fibre are associated with improved health and reduced risk of certain diseases
- Oat beta-glucan is a viscous, soluble fibre that can help maintain healthy blood cholesterol and blood glucose levels as well as support gastrointestinal health and assist in weight management
- Despite the fact that many consumers say that they are making efforts to consume diets high in dietary fibre, current fibre intakes remain below recommendations
- Tate & Lyle's PromOat<sup>®</sup> Beta Glucan is a great example of an ingredient that manufacturers can use in the development of new and innovative products that may promote health while helping to meet the population's dietary fibre needs

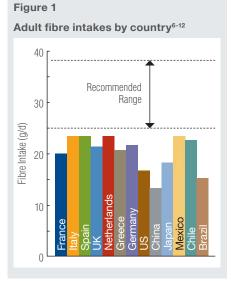
#### Fibre types and health benefits

Decades of research indicate that diets higher in fibre are associated with reduced risks for heart disease and diabetes<sup>1,2</sup> as well as improved gut health and digestion<sup>2</sup>; however, average intakes remain well below the currently recommended amounts<sup>1,3</sup>. With fibre intakes low across global populations, there is potential for long-term public health implications<sup>1,3</sup>.

Dietary fibres are nondigestible carbohydrates in the diet that, when consumed, pass through the small intestine into the large intestine where they may be partially or completely fermented by colonic microbiota<sup>2</sup>. There are several varieties of dietary fibre, and each type provides specific health benefits; thus, it is recommended that individuals consume fibre from multiple sources. Fibres can be soluble or insoluble in water as well as viscous or nonviscous. Viscous soluble fibres. including oat beta-glucan, are the only fibres that have been shown to lower cholesterol<sup>4</sup>. Research studies have demonstrated that increasing soluble fibre intake by 5-10 g/day can reduce LDL cholesterol by 5%<sup>5</sup>. For greater LDL cholesterol reductions, the Therapeutic Lifestyle Changes (TLC) diet recommends soluble fibre intakes up to 25 g/day<sup>4</sup>. Considering that most individuals habitually consume less than

25 grams of fibre per day in total<sup>6-12</sup>, methods to increase soluble fibre intake are needed.

Tate & Lyle's PromOat<sup>®</sup> Beta Glucan is a viscous soluble fibre made from non-genetically modified (non-GM) Swedish oats that can be added to foods and beverages to promote healthy cholesterol levels while increasing dietary fibre intake. Clinical studies have demonstrated additional health benefits associated with oat beta-glucan intake, such as maintaining health blood glucose levels, supporting gastrointestinal health, and assisting with weight management.



### Dietary fibre gap: Intakes vs. recommendations

Most dietary fibre recommendations for adults call for intakes ranging from 25-38 g/day depending on country-specific guidelines<sup>2,7</sup>. The World Health Organization (WHO) suggests worldwide recommendations of 25 g/day<sup>7</sup>. Figure 1 notes a wide range of fibre intakes across various countries against the recommended range for consumption<sup>6-12</sup>. In the United States (US), for most age and gender groups, less than 5% meet the dietary recommendations for fibre<sup>13</sup> despite consistent messaging to the public to increase dietary fibre intake. In the United Kingdom (UK), only 13% of women and 28% of men meet dietary fibre recommendations<sup>12</sup>.

Data indicate that consumers believe fibre is important to health and that they recognize the lack of fibre in their diets<sup>14</sup>, yet closing the fibre intake gap has not been easy, as many diets continue to lack adequate servings of fruits, vegetables, whole grains, and fibrefortified foods. Recent innovations are making it easier for food manufacturers to fortify their products to help boost fibre content and close this intake gap. An abundance of research continues to demonstrate that fibres added to foods provide similar benefits as "intact" fibres inherent in whole foods.



### Fibre Innovation for Health

#### **Benefits**

Oat beta-glucan has been tested by a number of independent researchers to demonstrate its physiological health benefits. The following are some highlights of the research on the health benefits of oat beta-glucan:

- Promotes heart health by lowering blood cholesterol levels<sup>16-20</sup>
- Supports healthy blood glucose levels by eliciting a lower glycaemic response<sup>21-23</sup>
- Well tolerated and may support a healthy gut by producing short-chain fatty acids<sup>24-26</sup>
- May assist with weight management through calorie and fat reduction in foods and promotion of satiety<sup>27-29</sup>

#### Fibre innovation

While traditional sources of fibre like whole grains, fruits, and vegetables should be encouraged, fibres added to foods are also important contributors to dietary fibre intakes. Dietary fibres that are either extracted or synthesized nondigestible carbohydrates and have beneficial physiologic effects in humans are now available on the market: the US Institute of Medicine refers to these as functional fibres<sup>2</sup>. Fibres such as these are useful in developing products that have exceptional taste and appeal to the consumer while offering the same health benefits as fibres that are intact and naturally occurring in fruits, vegetables, and grains. Adding even small amounts of fibre to foods traditionally low in dietary fibre, resulting in amounts as low as 2.5-5.0 g/serving, could help individuals meet their fibre requirements without exceeding calorie needs<sup>15</sup>.

PromOat<sup>®</sup> Beta Glucan is an example of a versatile functional fibre ingredient produced by Tate & Lyle and currently used in foods and beverages in North America, Europe, and Asia as a potential solution to increase fibre intake without sacrificing taste, texture, or enjoyment. Total daily intakes of beta-glucan as low as 3.0-4.0 g/day have been shown to promote health through maintenance of healthy blood cholesterol and blood glucose levels while helping to meet daily recommended fibre needs<sup>19,20</sup>.

## Characterization of PromOat® Beta Glucan

Beta-glucans from oats and barley are polysaccharides of linear, mixed linkage (1,3), (1,4)-beta-Dglucans. PromOat® Beta Glucan is concentrated beta-alucan derived from non-GM. Swedish oats, produced by a chemical-free, aqueous, enzymatic process. The final product is a fine, creamcolored powder with a caloric value of 3.2 kcal/a of inaredient. PromOat<sup>®</sup> Beta Glucan is a source of 35% oat soluble beta-glucan fibre by weight and contains small amounts of carbohydrate and protein; fat content is negligible (Table 1).

Oat beta-glucans from different sources can have a wide range of molecular weights, as processing conditions affect the final product. PromOat<sup>®</sup> Beta Glucan has a high molecular weight similar to native oat beta-glucan. The high molecular weight makes PromOat<sup>®</sup> Beta Glucan highly viscous. Many health benefits associated with oat beta-glucan are

#### Table 1

Nutritional content of PromOat<sup>®</sup> Beta Glucan<sup>a</sup>

	PromOat <sup>®</sup> Beta Glucan
Energy <sup>b</sup>	315 kcal or 1319 kj
Total fat	0.5 g
Saturated fat	< 0.1 g
Carbohydrate	56 g
Fibre (beta-glucan)°	35 g
Sugars	< 0.5 g
Protein	4 g
Sodium	< 25 mg

 <sup>a</sup> Values per 100 g on a dry weight basis.
 <sup>b</sup> Determined by calculation using 2 kcal/g for the soluble fibre portion. When using 4 kcal/g for the soluble fibre portion, the calculated calorie value is 385 kcal.

° Typical range: 34-36 g; minimum: 33 g.

attributed to viscosity that increases with molecular weight<sup>19,23,30</sup>.

PromOat<sup>®</sup> Beta Glucan has strong water-binding and emulsifying properties. It thickens and stabilizes emulsions, creating a smooth texture and creamy mouth feel in reducedfat products. This ingredient can also lengthen the shelf life of food products due to improved moisture management, and it is acid- and heat-stable, which allows for easy integration into many food and beverage products.





### Fibre Innovation for Health

## Supports healthy blood cholesterol

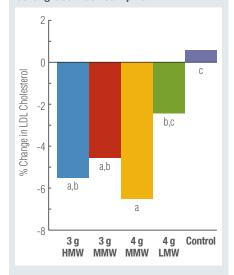
In 2012, the World Health Organization (WHO) reported that coronary heart disease (CHD) was the leading cause of mortality, resulting in 7.6 million deaths worldwide<sup>31</sup>. It is well established that reducing blood cholesterol reduces the risk of CHD, and the US National Cholesterol Education Program (NCEP)\* estimates that each 1% reduction in LDL cholesterol reduces the risk of heart disease by 1-2%<sup>5</sup>. Several clinical studies have demonstrated that increasing intake of viscous soluble fibres like beta-glucan can effectively reduce LDL and total cholesterol. Three meta-analyses have summarized nearly 50 randomized controlled trials including 1,780 normo- and hypercholesterolaemic subjects completed between 1985 to 2007<sup>16,17,32</sup>. Overall, the data suggest that 3 g/day of beta-glucan can lower LDL cholesterol by 3-5% and total cholesterol by 2-4%<sup>16,17,32</sup>. This may result in a reduction in heart disease by 3-10%, with the greatest reductions occurring in those with higher starting cholesterol levels<sup>16</sup>. Additionally, the physicochemical properties of beta-glucans can impact the efficacy in lowering cholesterol. Oat beta-glucans with high molecular weight and solubility used at high concentrations are thought to be more viscous in the small intestine. This increased viscosity may reduce reabsorption of bile acids and increase the synthesis of new bile acids from cholesterol, thus reducing circulating LDL concentrations<sup>20</sup>.

In weighing the totality of the evidence, the European Food Safety Authority (EFSA) issued a positive opinion for the ability of oat betaglucans to lower blood cholesterol and reduce the risk of cardiovascular disease<sup>20</sup>. Several countries allow health claims or functional claims for beta-glucan and heart health/ cholesterol reduction. The claims are based on a daily consumption of 3 g beta-glucan, which in most cases can be divided among three to four servings of foods.

Even the most recent studies continue to support the findings that oat beta-glucan may promote the reduction of blood cholesterol. For example, Queenan et al. demonstrated that 6 g/day of oat beta-glucan significantly reduced LDL cholesterol in those with elevated cholesterol compared to

#### Figure 2

Reduction in LDL cholesterol following four weeks of oat beta-glucan consumption<sup>19</sup>



Treatment groups with different letters are significantly different (P<0.05) HMW = High molecular weight MMW = Medium molecular weight LMW=Low molecular weight a control<sup>18</sup>. Further, Wolever et al. demonstrated that both oat beta-glucan dose and molecular weight are critical in cholesterol lowering<sup>19</sup>. In this study, 3 g/day of a high molecular weight and 3 g/day and 4 g/day of a medium molecular weight oat beta-glucan significantly reduced LDL cholesterol compared to a wheat fibre control (Figure 2)<sup>19</sup>. PromOat<sup>®</sup> Beta Glucan is a high molecular weight beta-glucan.

### Favorable blood glucose and insulin response

The impact of oat beta-glucan on blood glucose and insulin responses has also been studied extensively over the past few decades. In 2011. EFSA determined that a cause and effect relationship has been established between the consumption of beta-glucans (from both oat and barley sources) and a reduction of postprandial glycaemic responses<sup>21</sup>. Their conclusion was based off of six key clinical trials that consistently demonstrated 'an effect of oat and barley beta-glucans in decreasing postprandial glycaemic responses, without disproportionately increasing postprandial insulinaemic responses, at doses of at least 4 g per 30 g of available carbohydrates<sup>21</sup>.' Further, EFSA determined that the mechanism by which beta-glucans lower blood glucose has been well established<sup>21</sup>. Beta-glucans increase the viscosity of the meal bolus, thereby reducing the interaction between food and digestive enzymes in the stomach, delaying gastric emptying, and reducing absorption of glucose<sup>21,22,33-35</sup>. Because viscosity plays a large role in reducing blood glucose and insulin responses, differences in physicochemical properties of betaglucans, such as molecular weight, may impact the magnitude of the effect.



A recent review by Tosh concluded that the FFSA recommendation of including 4 g of beta-glucan per 30 g available carbohydrate may be too restrictive<sup>22</sup>. A total of 34 studies with 119 treatments including both oat and barlev beta-glucan were included in this review. These studies were controlled, randomized. blinded, crossover, or parallel in design and included information on available carbohydrate dose, beta-glucan dose, and postprandial blood glucose response. Data were combined for oat and barley products as average reductions in area under the curve (AUC) for glycaemic response were not significantly different. Tosh found that glycaemic response was more strongly related to beta-glucan dose than the ratio of beta-glucan to available carbohydrate in processed foods. Including at least 4 g betaglucan per ~30-80 g of available carbohydrate should significantly reduce postprandial glycaemic response<sup>22</sup>.



Studies published after these reviews continue to provide evidence that beta-glucan can reduce postprandial glycaemic response and that the physicochemical properties of the beta-glucan consumed may impact the magnitude of the results. For example, Kwong et al. demonstrated that at a dose of 4 g, a high molecular weight, high viscosity beta-glucan was more effective at attenuating peak blood glucose rise than a low molecular weight, lower viscosity beta-glucan<sup>23</sup>. PromOat<sup>®</sup> Beta Glucan is a high molecular weight beta-glucan.

#### Weight management

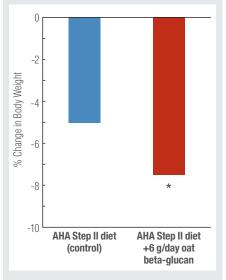
PromOat<sup>®</sup> Beta Glucan may help support weight management through enabling fat and calorie reduction in food formulations. Intake of betaglucan may also promote satiety and/or reduced energy intake at a subsequent meal. For example, Beck et al.<sup>27,28</sup> observed that subjective satiety ratings significantly increased with an oat beta-glucan dose as low as 2.2 g and that appetite suppressant hormones cholecystokinin (CCK) and plasma peptide YY (PYY) were significantly increased in a dose-dependent manner when evaluating 0 g (control), 2.2 g, 3.8 g, and 5.5 g of beta-glucan for part or all of the study population. Energy intake at a subsequent meal was also reduced in subjects who consumed the highest dose of beta-glucan compared to the control. Although these energy intake results did not reach statistical significance, the absolute difference was greater than 400 kJ (~95 kcal) in a single meal, which is clinically relevant as it could equate to a 0.4 kg (0.9 lb) weight loss monthly if maintained<sup>28</sup>.

Chronic studies provide a better indication of the long-term effects of oat beta-glucan on satiety and weight management. In a randomized, controlled, parallel-group study of an oat-derived beta-glucan extract, thirty-eight overweight men consumed the TLC/Step II diet\*\* for eight weeks and bread with 6 g of beta-glucan or a whole wheat bread control<sup>29</sup>. The two breads were equivalent in energy, protein, fat, and carbohydrate, and energy intakes between the groups were similar overall. Both body weight and body mass index (BMI) were reduced by 7.5% in the oat beta-glucan group and 4.9% in the control group, resulting in a statistically significant difference between the two groups (Figure 3)29.

While additional studies are needed, this emerging evidence suggests that oat beta-glucan may support weight management efforts through increased satiety, changes in satiety hormones, and reduced calorie intake.

#### Figure 3

Reduction in body weight after 6 g/day oat beta-glucan for eight weeks<sup>29</sup>



\*Significant difference compared to control (P<0.002)

\*\* The TLC/Step II diet is recommend by the US NCEP and the American Heart Association for individuals with elevated blood cholesterol. The diet is reduced in fat, saturated fat, and cholesterol compared to a typical western diet.

### Fibre Innovation for Health

#### Promotes GI health

### Resists digestion and is fermented in the gut

Oat beta-glucan contains a mixture of  $\beta$  (1-3) and  $\beta$  (1-4) glucosidic linkages that reduce the digestibility of this ingredient<sup>36-39</sup>. Undigested betaglucan serves as a valuable substrate for fermentation by colonic bacteria, leading to the production of the short chain fatty acids (SCFA) propionate, butyrate, and acetate. In vitro studies demonstrate that significantly greater production of butyrate occurs with fermentation of beta-glucan compared to inulin<sup>24</sup>, FOS, psyllium, and corn arabinoxylan<sup>25</sup>. Increasing butyrate is desirable as it is the main energy source for colonocytes and has demonstrated anti-inflammatory and anticarcinogenic properties<sup>40,41</sup>. Propionate production was also enhanced in these studies<sup>24,25</sup>. which may be beneficial due to links between this SCFA and satiety as well as inhibition of cholesterol synthesis<sup>41,42</sup>. Fermentation of

oat beta-glucan has also been demonstrated in rats. Over a six week period, faecal pH was reduced and SCFA concentrations were increased in rats fed oat beta-glucan. Additionally, ammonia levels, β-glucuronidase activity, and azoreductase activity were reduced, suggesting that consumption of oat beta-glucan may reduce the concentration of toxic compounds in the colon<sup>26</sup>. Compared to many other fibres, the fermentation of oat beta-glucan is delayed, which may further promote colonic health by enhancing production of beneficial SCFA in the distal colon where toxic compounds from protein digestion are created and the majority of colon cancer lesions are seen<sup>18,25,43</sup>, however, additional research is needed.

#### Good digestive tolerance

The majority of studies investigating the various health benefits of oat beta-glucan have been completed without reports of gastrointestinal disturbances. Oat beta-glucan is a well tolerated soluble fibre.

## Use of PromOat<sup>®</sup> Beta Glucan in foods and beverages

PromOat® Beta Glucan can be used in a wide variety of foods and beverages including cereals, baked goods, soups, sauces, salad dressings, dips, smoothies, fruit juices, and sports drinks. Its contribution to the product's overall fibre would be included in the fibre listing on the nutrition information panel for food. Depending upon the recipe, usage level, and local regulations, products containing PromOat® Beta Glucan may be labelled as gluten-free\*.

Current fibre intakes are very low among US adults, at about one-half of the US daily fibre recommendation of 25-38 g/day for women and men<sup>2,44</sup>. In other nations<sup>7</sup>, average fibre intakes also fall well below recommended intakes. Diets high in fibre have been associated with lower risk of heart disease and improved blood glucose control while also supporting digestive health and laxation and aiding in weight management<sup>45,46</sup>.

Consumption of foods and beverages made with PromOat<sup>®</sup> Beta Glucan can help close the fibre intake gap and may help to reduce calorie and fat intake. PromOat<sup>®</sup> Beta Glucan is well tolerated, and research suggests that it supports healthy cholesterol and blood glucose levels, may promote gastrointestinal health, and may help consumers maintain a healthy body weight.



## To learn more about PromOat<sup>®</sup> Beta Glucan please visit www.promoat.com.

\* Labelling and claims may vary by country. Customers are advised to consult their own regulatory experts to determine appropriate labelling and claims for their products.

# Innovating to Meet Nutrition, Health, and Wellness Needs Every Day

#### Nutrition professionals opportunity to educate consumers

Despite the fact that many consumers say that they are making efforts to consume diets high in dietary fibre and that they review labels for dietary fibre content when purchasing products, current fibre intakes remain low<sup>7,14</sup>. This has long-term implications for public health related to risk of coronary heart disease, stroke, hypertension, certain gastrointestinal disorders, obesity, and the continuum of metabolic dysfunctions including prediabetes and type 2 diabetes<sup>1,47</sup>. According to a 2014 food and health survey of US consumers by the International Food Information Council, 53% of individuals stated that they are trying to consume more dietary fibre<sup>14</sup>. Nutrition professionals can help to move consumers toward the goal of increasing fibre intake with education on benefits and sources of dietary fibre as consumers desire to make dietary changes.

#### Conclusions

While individuals should increase their consumption of dietary fibre from sources such as beans and peas, other vegetables, fruits, and whole grains<sup>1</sup>, the incorporation of added fibre like PromOat<sup>®</sup> Beta Glucan into foods as part of a well-balanced diet can help individuals meet their recommended fibre intakes without exceeding their calorie needs. As a gently processed, high molecular weight, neutral tasting beta-glucan, Tate & Lyle's PromOat® Beta Glucan is uniquely positioned to be an ingredient that food manufacturers can use in the development of new and innovative products to meet the population's fibre needs and provide health benefits, including maintenance of healthy blood cholesterol and blood glucose, supporting gastrointestinal health. and potentially supporting weight management.

### A commitment to innovation

Tate & Lyle, a global leader in wellness innovation, is committed to delivering innovative ingredients that can be incorporated into greattasting foods to help consumers meet their nutrition, health, and wellness needs every day. That is because Tate & Lyle invests heavily in innovation and research and in developing ingredients that can be incorporated into a wide variety of great-tasting food and beverage solutions. Teams of food and nutrition scientists are continuously innovating, researching, and testing ingredients that will meet current and future health and nutrition needs.

At the same time, Tate & Lyle has a robust market research program designed to provide the necessary insights on consumer preferences around the world. The research program allows Tate & Lyle to customize its offerings and provide tailor-made solutions in local and regional markets.

## Better-for-you ingredients for health and wellness

In response to global public health efforts calling for people to reduce calories and sodium and increase fibre intakes, Tate & Lyle offers a number of novel ingredient solutions that meet these needs.

To learn more about Tate & Lyle ingredients and innovation as well as health benefits and relevant research, please visit www.foodnutritionknowledge.info and www.tateandlyle.com.



Tate & Lyle's global Commercial and Food Innovation Center, Hoffman Estates, Illinois, USA

# TATE 🔀 LYLE

#### References:

- 1 US Department of Health and Human Services, U.S. Department of Agriculture: Dietary Guidelines for Americans, 2010. 7th Edition. Washington, DC. US Government Printing Office; 2010.
- 2 Institute of Medicine, Food and Nutrition Board. Dietary Reference Intakes: Energy, Carbohydrates, Fiber, Fat, Fatty Acids, Cholesterol, Protein and Amino Acids. Washington, DC: National Academies Press; 2002/2005. 3 Spiller GA (ed.) CRC Handbook of Dietary Fiber in Human Nutrition, 3rd Edition. CRC Press LLC, Boca Raton, FL. 2001.
- 4 US Department of Health and Human Services, National Institutes of Health, and National Heart, Lung, and Blood Institute. Your Guide to Lowering Your Cholesterol with TLC. NIH Publication No. 06-5235; 2005.
- 5 National Cholesterol Education Program. Third Report of the National Cholesterol Education Program Expert Panel on Detection, Evaluation, and Treatment of High Blood Cholesterol in Adults (Adult Treatment Panel III): Final Report. NIH Publication No. 02-5215: 2002.
- 6 Stookey, JD. Energy density, energy intake and weight status in a large free-living sample of Chinese adults: Exploring the underlying roles of fat, protein, carbohydrate, and fiber and water intakes. EJCN. 2001;55(5):349-359.
- 7 Gray J. Dietary Fibre: Definition, Analysis, Physiology and Health. ILSI Europe Dietary Fibre Concise Monograph Series. 2006.
- 8 Murphy N, Norat T, Ferrari P, Jenab M, Bueno-de-Mesquita B, Skeie G, et al. Dietary fibre intake and risks of cancers of the colon and rectum in the European prospective investigation into cancer and nutrition (EPIC). PloS one. 2012;7(6):e39361.
- 9 Clemens R, Kranz S, Mobley AR, Nicklas TA, Raimondi MP, Rodriguez JC, et al. Filling America's fiber intake gap: Summary of a roundtable to probe realistic solutions with a focus on grain-based foods. J Nutr. 2012;142(7):1390S-401S.
- 10 Cho SS and Dreher M. (eds) Handbook of Dietary Fiber. Marcel Dekker Inc, NY. 2001.
- 11 King DE, Mainous AG, 3rd, Lambourne CA. Trends in dietary fiber intake in the United States, 1999-2008. J Acad of Nutr Diet. 2012;112(5):642-8.
- 12 Public Health England and Food Standards Agency. National Diet and Nutrition Survey: Results from Years 1-4 (combined) of the Rolling Programme (2008-2009 2011-12): Executive Summary. PHE Publications; 2014. 13 Marriott BP, Olsho L, Hadden L, Connor P. Intake of added sugars and selected nutrients in the United States, National Health and Nutrition Examination Survey (NHANES) 2003-2006. Crit Rev Food Sci Nutr.
- 2010;50(3):228-58.
- 14 International Food Information Council Foundation. 2014 Food & Health Survey: The Pulse of America's Diet: From Beliefs to Behaviors. 2014.
- 15 Nicklas TA, O'Neil CE, Liska DJ, et al. Modeling dietary fiber intakes in US adults: Implications for public policy. Food Nutr Sci. 2011;2:925-931.
- 16 Ripsin CM, Keenan JM, Jacobs DR, Jr., Elmer PJ, Welch RR, Van Horn L, et al. Oat products and lipid lowering. A meta-analysis. J Am Med Assoc. 1992;267(24):3317-25.
- 17 Brown L, Rosner B, Willett WW, Sacks FM. Cholesterol-lowering effects of dietary fiber: A meta-analysis. American J Olin Nutr. 1999;69(1):30-42.
- 18 Queenan KM, Stewart ML, Smith KN, Thomas W, Fulcher RG, Slavin JL. Concentrated oat beta-glucan, a fermentable fiber, lowers serum cholesterol in hypercholesterolemic adults in a randomized controlled trial. Nutr J. 2007;6:6.
- 19 Wolever TM, Tosh SM, Gibbs AL, Brand-Miller J, Duncan AM, Hart V, et al. Physicochemical properties of oat beta-glucan influence its ability to reduce serum LDL cholesterol in humans: A randomized clinical trial. Am J Clin Nutr. 2010;92(4):723-32.
- 20 EFSA Panel on Dietetic Products, Nutrition and Allergies (NDA); Scientific Opinion on the substantiation of a health claim related to oat beta-glucan and lowering blood cholesterol and reduced risk of (coronary) heart disease pursuant to Article 14 of Regulation (EC) No 1924/2006. EFSA Journal. 2010;8(12):1885. [15 pp.].
- 21 EFSA Panel on Dietetic Products, Nutrition and Allergies (NDA); Scientific Opinion on the substantiation of health claims related to beta-glucans from oats and barley and maintenance of normal blood LDL-cholesterol concentrations (ID 1236, 1299), increase in satiety leading to a reduction in energy intake (ID 851, 852), reduction of post-prandial glycaemic responses (ID 821, 824), and "digestive function" (ID 850) pursuant to Article 13(1) of Regulation (EC) No 1924/2006. EFSA Journal. 2011;9(6):2207.
- 22 Tosh SM. Review of human studies investigating the post-prandial blood-glucose lowering ability of oat and barley food products. Eur J Clin Nutr. 2013;67(4):310-7.
- 23 Kwong MG, Wolever TM, Brummer Y, Tosh SM. Increasing the viscosity of oat beta-glucan beverages by reducing solution volume does not reduce glycaemic responses. Br J Nutr. 2013;110(8):1465-71.
- 24 Hughes SA, Shewry PR, Gibson GR, McCleary BV, Rastall RA. In vitro fermentation of oat and barley derived beta-glucans by human faecal microbiota. FEMS Microbiol Eco. 2008;64(3):482-93.
- 25 Kaur A, Rose DJ, Rumpagaporn P, Patterson JA, Hamaker BR. In vitro batch fecal fermentation comparison of gas and short-chain fatty acid production using "slowly fermentable" dietary fibers. J Food Sci. 2011;76(5):H137-42.
- 26 Shen RL, Dang XY, Dong JL, Hu XZ. Effects of oat beta-glucan and barley beta-glucan on fecal characteristics, intestinal microflora, and intestinal bacterial metabolites in rats. J Agric Food Chem. 2012;60(45):11301-8.
- Beck EJ, Tapsell LC, Batterham MJ, Tosh SM, Huang XF. Increases in peptide Y-Y levels following oat beta-glucan ingestion are dose-dependent in overweight adults. Nutr Res. 2009;29(10):705-9.
  Beck EJ, Tosh SM, Batterham MJ, Tapsell LC, Huang XF. Oat beta-glucan increases postprandial cholecystokinin levels, decreases insulin response and extends subjective satiety in overweight subjects. Mol Nutr Food Res. 2009;53(10):1343-51.
- 29 Reyna-Villasmill N, Bernudez-Pirela V, Mengual-Moreno E, Arias N, Cano-Ponce C, Leal-Gonzalez E, et al. Oat-derived beta-glucan significantly improves HDLC and diminishes LDLC and non-HDL cholesterol in overweight individuals with mild hypercholesterolemia. Am J Ther. 2007;14(2):203-12.
- 30 Othman RA, Moghadasian MH, Jones PJ. Cholesterol-lowering effects of oat beta-glucan. Nutr Rev. 2011;69(6):299-309.
- 31 World Health Organization. The top 10 causes of death (fact sheet): The 10 leading causes of death in the world, 2000 and 2012. May 2014.
- 32 Whitehead A. Meta-analysis to quantify the effects of oat beta-glucan on cholesterol. MPS Research Unit, Department of Mathematics and Statistics, Lancaster University, UK. Unpublished. Reported by: EFSA Journal. 2010;8(12):1885.
- 33 Battilana P, Omstein K, Minehira K, Schwarz JM, Acheson K, Schneiter P, et al. Mechanisms of action of beta-glucan in postprandial glucose metabolism in healthy men. Eur J Clin Nutr. 2001;55(5):327-33.
- 34 Wood PJ, Beer MU, Butler G. Evaluation of role of concentration and molecular weight of oat beta-glucan in determining effect of viscosity on plasma glucose and insulin following an oral glucose load. Br J Nutr. 2000;84(1):19-23.
- 35 Wursch P, Pi-Sunyer FX. The role of viscous soluble fiber in the metabolic control of diabetes: A review with special emphasis on cereals rich in beta-glucan. Diabetes Care. 1997;20(11):1774-80.
- 36 El Khoury D, Cuda C, Luhovyy BL, Anderson GH. Beta glucan: Health benefits in obesity and metabolic syndrome. J Nutr Metab. 2012;2012:851362.
- 37 Aman P, Pettersson D, Zhang JX, Tidehag P, Hallmans G. Starch and dietary fiber components are excreted and degraded to variable extents in ileostomy subjects consuming mixed diets with wheat- or oat-bran bread. J Nutr. 1995;125(9):2341-7.
- 38 Bach Knudsen KE, Jensen BB, Andersen JO, Hansen I. Gastrointestinal implications in pigs of wheat and oat fractions. 2. Microbial activity in the gastrointestinal tract. Br J Nutr. 1991;65(2):233-48.
- 39 Topping DL. Clifton PM. Short-chain fatty acids and human colonic function: Roles of resistant starch and nonstarch polysaccharides. Physiol Rev. 2001;81(3):1031-64.
- 40 Clausen MR, Mortensen PB. Kinetic studies on colonocyte metabolism of short chain fatty acids and glucose in ulcerative colitis. Gut. 1995;37(5):684-9.
- 41 Wong JM, de Souza R, Kendall CW, Emam A, Jenkins DJ. Colonic health: Fermentation and short chain fatty acids. J Clin Gastroenterol. 2006;40(3):235-43.
- 42 Hosseini E, Grootaert C, Verstraete W, Van de Wiele T. Propionate as a health-promoting microbial metabolite in the human gut. Nutr Rev. 2011;69(5):245-58.
- 43 Cummings JH. The large intestine in nutrition and disease. Danone chair monograph. 1997;Brussels(Institut Danone):1-155.
- 44 US Department of Agriculture; Agricultural Research Service. What We Eat in America: Nutrient Intakes from Food by Gender and Age. National Health and Nutrition Examination Survey (NHANES) 2007–2008. 2010. 45 Anderson JW. Baird P. Davis RH. Jr., Ferreri S. Knudtson M. Koravm A. et al. Health benefits of dietary fiber. Nutr Rev 2009;67(4):188-205.
- 46 Slavin JL. Position of the American Dietetic Association: Health implications of dietary fiber. J Am Diet Assoc. 2008;108(10):1716-31.
- 47 Kaczmarczyk MM, Miller MJ, Freund GG. The health benefits of dietary fiber: beyond the usual suspects of type 2 diabetes mellitus, cardiovascular disease and colon cancer. Metabolism. 2012;61(8):1058-66.

This leaflet is provided for general circulation to the nutrition science and health professional community and professional participants in the food industry, including prospective customers for Tate & Lyle Food ingredients. It is not designed for consumer use. Tate & Lyle accepts no legal liability for the accuracy or completeness of its contents and customers should not rely on the contents. Customers should note that, while this leaflet contains our good-faith assessment of the matters discussed, based on information available as at the publication date, legal, regulatory and labelling policies and requirements are subject to change and information available as at the publication to determine suitability for their particulary purposes, product claims, labelling strategies or specifications.

Tate & Lyle • 5450 Prairie Stone Parkway, Hoffman Estates, IL 60192 • 1.800.526.5728